

FOLDING DOOR SYSTEMS

FITTING INSTRUCTIONS - ALL CONFIGURATIONS

IMPORTANT

Please note: You can only assemble these door configurations by using the frame provided. Your warranty will be invalid if other alternatives are used.

All loads are taken by the top track to ensure smooth, light operation and long life.

Prior to installing this doorset, inspect for damage and do not proceed to fit if any noticeable damage or defect is evident. This doorset should be stored in a dry flat location before installation.

CAUTION

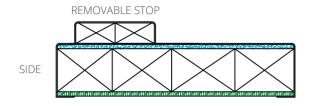


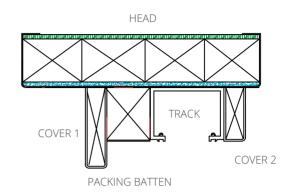
SAFETY: This product needs to be installed by a qualified competent carpenter/joiner with assistance. Two people are required to carry out the installation, as some components are heavy.

The outer frame requires fixing to the supporting structure above the opening.

The opening **MUST** be capable of carrying the load of the doorset in all conditions.

SYSTEM CONTENTS



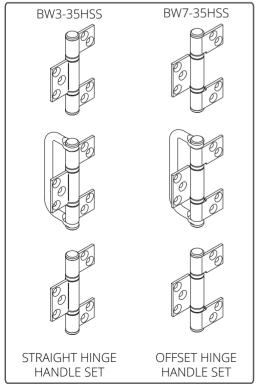


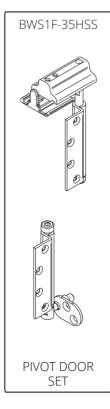


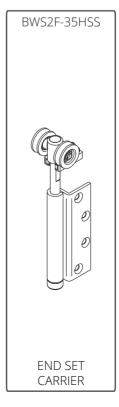
HEAD	3000 X 133 X 30 мм
SIDES X 2	2100 X 133 X 30 мм
REMOVABLE STOPS X 2	2100 Х 45 Х 12 мм
COVER 1	3000 X 45 X 12 мм
COVER 2	3000 X 30 X 12 мм
PACKING BATTEN	3000 Х 30 Х 24 мм

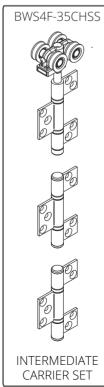
PLEASE REFER TO THE HARDWARE CHECK TABLE ON PAGE 3

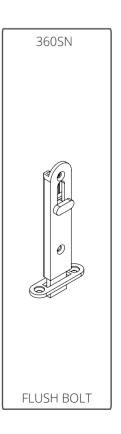
THE HARDWARE PARTS EXPLAINED











CHECK YOUR HARDWARE SET AGAINST THE SET ORDERED

3+0 to suit 610mm doors	Product Code DE35-D68/30	φTγ
BWS1F-35HSS	Pivot Set 35 KG Satin Stainless	-
BWS4-35CHSS	Intermediate Carrier Set 35KG Satin Stainless Flush	-
BW7-35HSS	Offset Hinge Handle Set 35KG Satin Stainless	-
360SN	Non Locking Flush bolt 110mm long	2
120-A20	Aluminium Top Track - 2000mm	-

2+0 to suit 610mm doors	Product Code DE35-D68/20	ĄΤĄ	
BWS1F-35HSS	Pivot Set 35 KG Satin Stainless	-	
BWS2-35CHSS	End Carrier Set 35KG Satin Stainless Flush	-	
BW3-35HSS	Straight Hinge Handle Set	-	
360SN	Non Locking Flush bolt 110mm long	2	
120-A20	Aluminium Top Track - 2000mm	_	

2+1 to suit 610mm doors	Product Code - DE35-D68/21	QTY	
BWS1F-35HSS	Pivot Set 35 KG Satin Stainless	2	
BWS2-35CHSS	End Carrier Set 35KG Satin Stainless Flush	_	
BW3-35HSS	Straight Hinge Handle Set	-	
360SN	Non Locking Flush bolt 110mm long	2	
120-A20	Aluminium Top Track - 2000mm	-	

2+2 to suit 610mm doors	Product Code - DE35-D68/22	QTY	7
BWS1F-35HSS	Pivot Set 35 KG Satin Stainless	2	
BWS2-35CHSS	End Carrier Set 35KG Satin Stainless Flush	2	
BW3-35HSS	Straight Hinge Handle Set	2	
360SN	Non Locking Flush bolt 110mm long	4	_
120-A20	Aluminium Top Track - 2000mm	_	

4+0 to suit 610mm doors	Product Code - DE35-D68/40	QTY
BWS1F-35HSS	Pivot Set 35 KG Satin Stainless	-
BWS2-35CHSS	End Carrier Set 35KG Satin Stainless Flush	_
BWS4-35CHSS	Intermediate Carrier Set 35KG Satin Stainless Flush	
BW7-35HSS	Offset Hinge Handle Set	2
360SN	Non Locking Flush bolt 110mm long	4
120-A25	Aluminium Top Track - 2500mm	_

3+1 to suit 610mm doors	Product Code - DE25-D68/31	QTY	
BWS1F-35HSS	Pivot Set 35 KG Satin Stainless	2	
BWS4-35CHSS	Intermediate Carrier Set 35KG Satin Stainless Flush	-	
BW7-35HSS	Offset Hinge Handle Set 35KG Satin Stainless	_	
360SN	Non Locking Flush bolt 110mm long	2	
120-A25	Aluminium Top Track - 2500mm	-	

3+0 to suit 686mm doors	Product Code DE35-D68/30	QTY	
BWS1F-35HSS	Pivot Set 35 KG Satin Stainless	-	
BWS4-35CHSS	Intermediate Carrier Set 35KG Satin Stainless Flush	-	
BW7-35HSS	Offset Hinge Handle Set 35KG Satin Stainless	-	
360SN	Non Locking Flush bolt 110mm long	2	
120-A25	Aluminium Top Track - 2500mm	-	

2+0 to suit 686mm doors	Product Code DE35-D68/20	QTY	
BWS1F-35HSS	Pivot Set 35 KG Satin Stainless	-	
BWS2-35CHSS	End Carrier Set 35KG Satin Stainless Flush	-	
BW3-35HSS	Straight Hinge Handle Set	-	
360SN	Non Locking Flush bolt 110mm long	2	
120-A20	Aluminium Top Track - 2000mm	-	

2+1 to suit 686mm doors	Product Code DE35-D68/21	ΔT	
BWS1F-35HSS	Pivot Set 35 KG Satin Stainless	2	
BWS2-35CHSS	End Carrier Set 35KG Satin Stainless Flush	-	
BW3-35HSS	Straight Hinge Handle Set	-	
360SN	Non Locking Flush bolt 110mm long	2	
120-A25	Aluminium Top Track - 2500mm	-	

2+2 to suit 686mm doors	Product Code DE35-D68/22	QTY	
BWS1F-35HSS	Pivot Set 35 KG Satin Stainless	2	
BWS2-35CHSS	End Carrier Set 35KG Satin Stainless Flush	2	
BW3-35HSS	Straight Hinge Handle Set	2	
NS09E	Non Locking Flush bolt 110mm long	4	
120-A25	Aluminium Top Track - 2500mm	-	

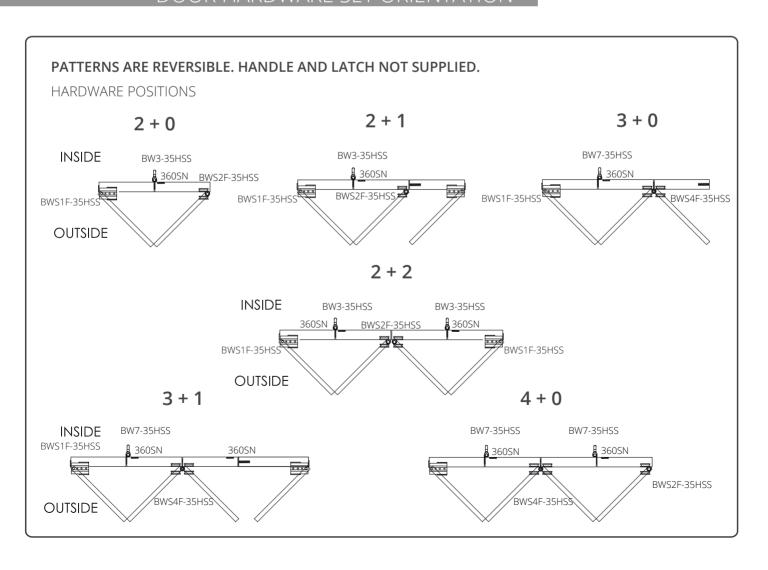
4+0 to suit 686mm doors	Product Code DE35-D68/40	QTY	>
BWS1F-35HSS	Pivot Set 35 KG Satin Stainless	-	
BWS2-35CHSS	End Carrier Set 35KG Satin Stainless Flush	-	
BWS4-35CHSS	Intermediate Carrier Set 35KG Satin Stainless Flush	-	
BW7-35HSS	Offset Hinge Handle Set	2	
360SN	Non Locking Flush bolt 110mm long	4	
120-A30	Aluminium Top Track - 3000mm	-	

3+1 to suit 686mm doors	Product Code DE35-D68/31	δ	QTY
BWS1F-35HSS	Pivot Set 35 KG Satin Stainless	.,	
BWS4-35CHSS	Intermediate Carrier Set 35KG Satin Stainless Flush	_	
BW7-35HSS	Offset Hinge Handle Set 35KG Satin Stainless	_	
360SN	Non Locking Flush bolt 110mm long	.,	-
120-A30	Aluminium Top Track - 3000mm	_	

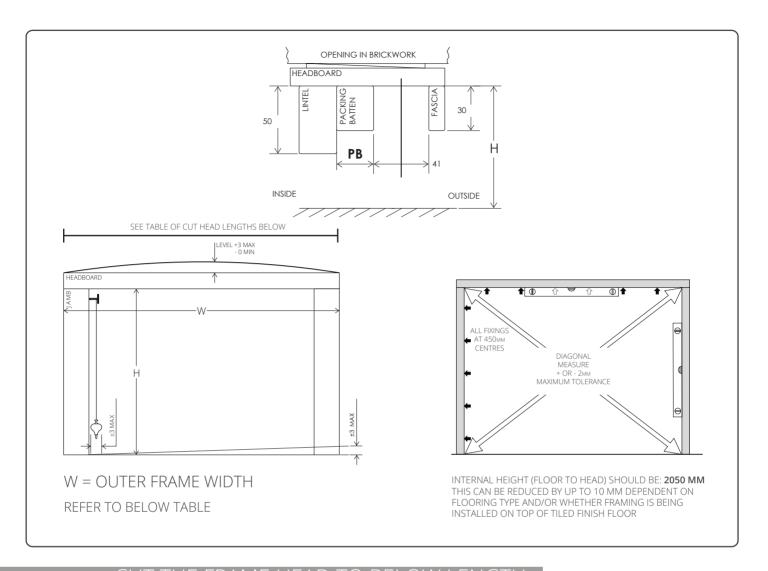
CONFIGURATIONS

Door w	vidth (MM)		Configuratio	ns
610	686	LEFT		RIGHT
Width of insi	ide frame (MM)			
1235	1387		2 + 0	
1848	2076		3+0	
1848	2076		2 + 1	
2461	2765		2 + 2	
2461	2765		4+0	
2461	2765		3 + 1	

DOOR HARDWARE SET ORIENTATION



OPFNING PREPARATION



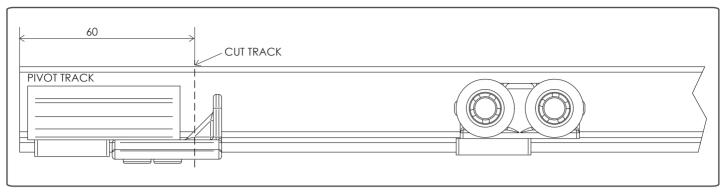
THE FRAME HEAD TO BELOW LENGTH

OUTER FRAME WIDTH (W)		CONFIGURATIONS	HARDWARE PACK CODE		
610мм	686мм		610мм	686мм	
1295мм	1447mm	2 + 0	DE35-D61/20	DE35-D68/20	
1908мм	2136мм	3 + 0	DE35-D61/30	DE35-D68/30	
1908мм	2136мм	2 + 1	DE35-D61/21	DE35-D68/21	
2521мм	2825мм	2 + 2	DE35-D61/22	DE35-D68/22	
2521мм	2825мм	4 + 0	DE35-D61/40	DE35-D68/40	
2521мм	2825мм	3+1	DE25-D61/31	DE35-D68/31	

PLUMB WITH AN INTERNAL REBATE WIDTH OF W (OUTER FRAME WIDTH) MINUS 60MM

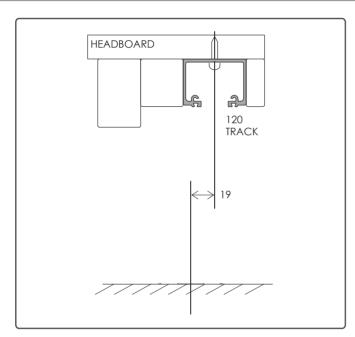
TRACK PREPARATION

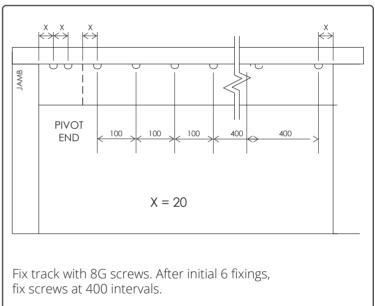
WHEN CUTTING TRACK TAKE OUTER FRAME WIDTH (W) MINUS 65 MM



NOTE: YOU CAN EITHER INSTALL TRACK WITH HARDWARE ALREADY INSIDE TRACK OR CUT A 60 MM SECTION OFF THE END TO FEED HARDWARE IN AFTER FITTING THE TRACK INTO THE FRAME.

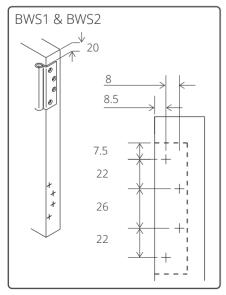
INSTALLING TRACK

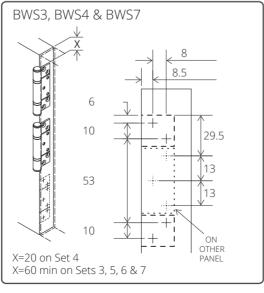




HINGE INSTALLATION

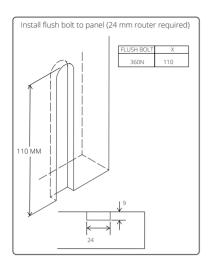
PILOT HOLE OF Ø2.5MM RECOMMENDED. PANEL THICKNESS 30 MINIMUM.



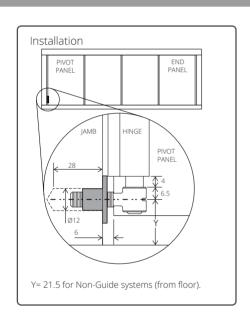


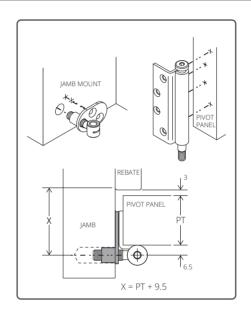
FLUSH BOLT POSITION

SEE PAGE 2 FOR FLUSH BOLT LOCATION FOR ALL CONFIGURATIONS, ROUTER AVAILABLE



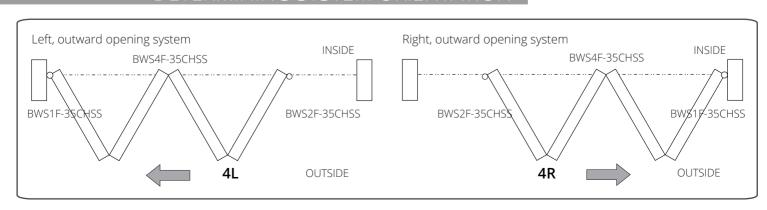
FITTING BOTTOM PIVOT





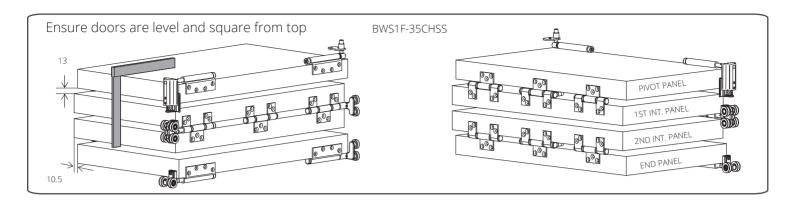


DETERMINING SYSTEM ORIENTATION



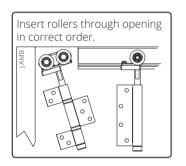
DETERMINING SYSTEM ORIENTATION

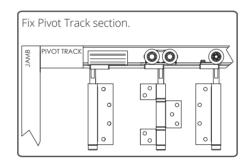
RECOMMENDED BEFORE INSTALLATION

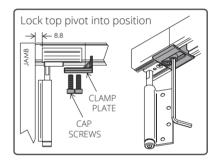


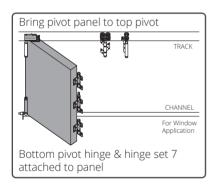
<u>DETERMINING SYSTEM ORIENTATION</u>

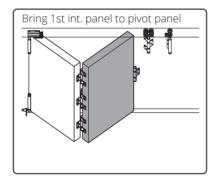
RECOMMENDED BEFORE INSTALLATION

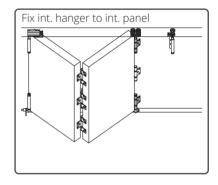


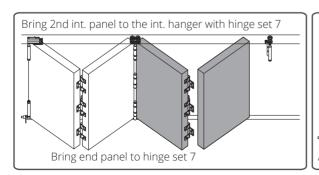


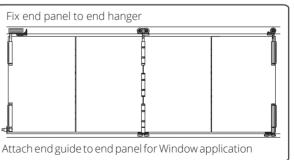






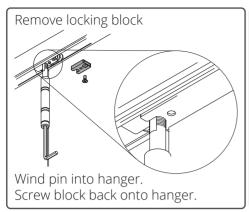


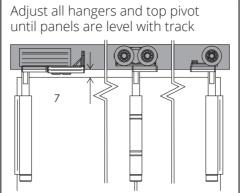


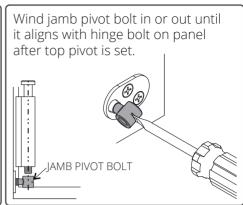


ADJUSTMENT

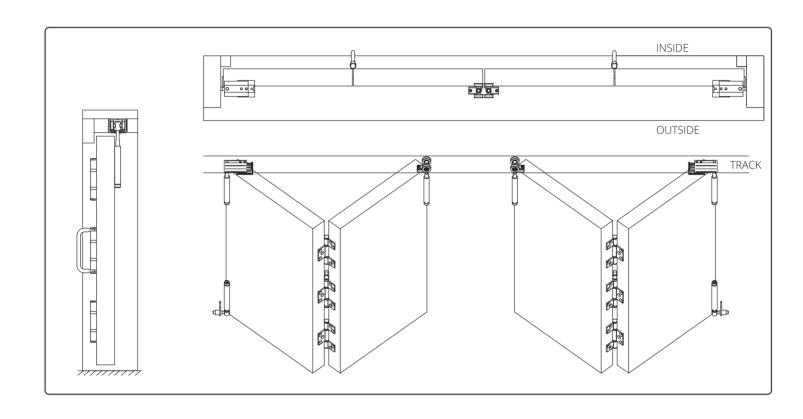
HANGER BOLT LOCKING BLOCK APPLIED TO ALL HANGERS AND TOP PIVOT







SYSTEM OVERVIEW



CARE AND MAINTENANCE

Hardware is subject to deterioration from everyday use and from the environment that it is in. In particular, it is important that routine maintenance be carried out in harsh coastal or marine environments and industrial applications.

GENERAL

Inspect all fixing bolts for tightness every six months, including those securing brackets. Tighten if necessary. Routinely check for wear and if excessively worn, the part should be replaced.

To help prevent surface corrosion, Deanta recommends washing regularly; even stainless steel finishes in coastal environments may show signs of surface corrosion If not washed regularly. Sheltered areas that are not rain washed are particularly susceptible. Wash with soap or mild detergent and warm water followed by rinsing with clean cold water and wipe dry.

As a guide, if a window or door requires washing then wash the hardware, however recommend for marine and industrial environments washing a minimum of every 3 months and 6 months for general environments. In coastal or marine environments recommends applying a light application of corrosion preventative such as CRC Marine 66 or Inox for Marine, to all surfaces and using a dry cloth to remove excess. When using lubricant or corrosion protection compounds, be careful to avoid the adjacent surfaces and always follow the manufacturer's instructions.

TRACK

Keep track free from obstruction and excessive dirt or water. Visible surfaces should be cleaned using a damp cloth and mild detergent, then wiped dry.

Where fitting to the outside of the building, it is recommended that the appropriate track is specified.

HANGERS & PIVOTS

All hangers are fitted with lubricated ball-bearings or plain bearings, requiring no greasing. If doors 'settle' and door clearance is reduced causing friction, raise the door by the hanger adjustment nuts.

Wash as per the above recommendation and apply a light application of corrosion preventative to all surfaces, using a dry cloth to remove excess.

GUIDES

Guide roller and guide channel must be kept clear and free of obstructions.

Wash as per the above recommendation and apply a light application of corrosion preventative to all surfaces, using a dry cloth to remove excess.

ROLLERS

All bottom rails should be free from obstruction and excessive dirt or water. Visible surfaces should be cleaned using a damp cloth and mild detergent, then wiped dry. All rollers are fitted with sealed precision bearings requiring no maintenance.

HINGES

Visible surfaces should be cleaned using a damp cloth and mild detergent, then wiped dry. Apply a light application of corrosion preventative to all surfaces, using a dry cloth to remove excess. Repeat at intervals no greater than 3 months.

FLUSH BOLTS

Visible surfaces should be cleaned using a damp cloth and mild detergent, then wiped dry. Apply a light application of lubricant to internal mechanisms and bolt using a suitable nozzle-spray.



MM20FLDIN1
Déanta Bifold Instructions

Deanta UK Ltd.
400 Lancaster Way Business Park
Ely
Cambrideshire
CB6 3NW

Phone: 01353 698 602 Email: sales@deanta.co.uk Web: www.deanta.co.uk

